INFLUENCES OF OIL, FUEL & CATALYST ON PARTICLE EMISSIONS OF A DI 2-STROKE SCOOTER

J. Czerwinski,
P. Comte
University of Applied Sciences, Biel-Bienne, Switzerland, www.hti.bfh.ch
F. Reutimann
BUWAL, Switzerland, www.buwal.ch

ABSTRACT

Limited and nonlimited emissions of scooters were analysed during several annual research programs of the Swiss Federal Office of Environment Forests and Landscape (FOEFL)*).

Small scooters, which are very much used in the congested centers of several cities are a remarkable source of air pollution. Therefore every effort to reduce the emissions is an important contribution to improve the air quality in urban centers.

In the present work detailed investigations of particle emissions of a Peugeot scooter with TSDI (Two Stroke Direct Injection) were performed.

The nanoparticulate emissions with different lube oils and fuels were measured by means of SMPS, (CPC) and NanoMet *¹. Also the particle mass emission (PM) was measured with the same method as for Diesel engines.

It can be stated, that the oil and fuel quality have a considerable influence on the particle emissions, which are mainly oil condensates. Not all influences can be explained and more detailed knowledge about the oil composition and about the used additive packages is necessary.

The use of non active catalyst leads to strongly increased particle emissions values, both mass and counts.

Since the particulate emission of the 2-S consists mainly of lube oil condensates the minimization of oil consumption stays still an important goal.

INTRODUCTION AND OBJECTIVES

The growing number of 2-wheelers became ever more urgent question in the last years. Particularly in several cities where the scooters and low-power motorcycles are used for individual transportation, the emissions components of this vehicle group have to be minimized.

Several research works and technical improvements have been performed, [1, 2, 3], ***, nevertheless further efforts are necessary.

The Laboratory for Exhaust Gas Control of the University of Applied Sciences, Biel-Bienne, CH was mandated by the Swiss EPA (BUWAL) to investigate several topics concerning the emissions of 2-wheelers, [4, 5, 6, 7, 8, 9, 10, 11].

During the last four years the particulate mass- and counts emissions of 2-stroke engines were investigated. These emissions reach the level of diesel engines and cannot be neglected in the context of the present discussions, while the diesel exhaust gases are cleaned by means of the particle filters.

^{*)} Abbreviations see chap. 10

^{**)} References see chap. 9

Objective of the present work was to show what is the influence of lube oil, fuels and catalytic activity on the emissions, and especially on the (nano) particulates.

It is important to remark that the results from single vehicles and single measurements cannot be generalized and further research in this domain is necessary.

INVESTIGATED SCOOTER


The investigated scooter was: <u>Peugeot Looxor TSDI</u> (see <u>table 1</u>)

| model year | 2002 |
|------------------------------|----------|
| transmission no. of gears | variomat |
| km at beginning | 1250 |
| engine: | |
| type | 2 stroke |
| displacement cm ³ | 50 |
| number of cylinders | 1 |
| cooling | air |

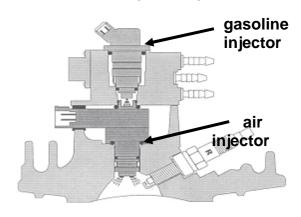
| rated power kW | 3.6 | | |
|------------------------|------------------|--|--|
| rated speed rpm | 7250 | | |
| idling speed rpm | 1700 | | |
| max vehicle speed km/h | 45 | | |
| weight empty kg | 94 | | |
| mixture preparation | direct injection | | |
| catalyst | yes | | |

Table 1: Data of the scooter Peugeot Looxor TSDI

Fig. 1 shows this scooter on the chassis dynamometer.



Peugeot-Two Stoke Direct Injection System (TSDI)



<u>Fig. 1</u>: Investigated scooter Peugeot Looxor TSDI on the chassis dynamometer

Fig. 2: TSDI – system

The Peugeot TSDI-System, Fig. 2, uses crankshaft driven air compressor.

Gasoline is injected in the pressurised air of the feed rail where the premixing of air and fuel takes place. The air injector controls the admission of the rich mixture in the combustion chamber. The lubrication oil is dosed in the intake air of the engine by means of the oil pump.

MEASURING APPARATUS

Chassis dynamometer

Roller dynamometer Schenk; driver conductor system: Zöllner; CVS dilution system with Roots blower; air conditioning in the hall.

Test equipment for regulated exhaust gas emissions

This equipment fulfils the requirements of the Swiss and European exhaust gas legislation – 70/220/EWG 98/69/EG.

- gaseous components: CO, CO2, HC_{IR}, HC_{FID}, NO/NOx, O₂
- measurement of the particulate mass (PM): sampling from the full-flow dilution tunnel.

Particle size analysis

In addition to the gravimetric measurement of particulate mass, the particle size and counts distributions were analysed with following apparatus:

- SMPS Scanning Mobility Particle Sizer, TSI (DMA TSI 3071, CPC TSI 3025 A)
- NanoMet System consisting of:

PAS – Photoelectric Aerosol Sensor (Eco Chem PAS 2000)

DC – Diffusion Charging Sensor (Matter Eng. LQ1-DC)

MD19 tunable minidiluter (Matter Eng. MD19-2E, see Fig. 1).

MEASURING PROCEDURE

The on-line nanoparticles measurements were performed with CPC (SMPS w/o DMA) and NanoMet at following driving pattern:

• cold start – acceleration to 30 km/h – constant speed.

The first 4 min including cold start were considered as a warm-up period. The following 4 min were used for the preparation of the measuring apparatus for the subsequent stationary measurement, which took also about 4 min. In the 1st and 3rd 4 min period the exhaust gases bag-values and the particle mass PM were sampled.

The CPC (condensation particles counter) is a part of SMPS, which allows a dynamic measurement of all particle sizes simultaneously. The scanning of particle size distribution with DMA (differential mobility analyser) needs time and makes sense only at stationary emission source (here at 30 km/h warm).

At constant speed warm two or more samples of SMPS particle size distributions were taken.

In the first part with v = const = 30 km/h (cold) there is mostly the influence of the temperature (warm up) to be observed. The second part v=const=30 km/h (warm) represents the stationary operating conditions.

The sampling of the gas probe for the nanoparticulates analysis was at the tailpipe trough the heated NanoMet MD19 minidiluter (see Fig. 1 and Fig. 3).

The measured configurations of oil, fuel and catalyst are summarized in the <u>table 2</u>.

To vary the activity of the catalyst an identical exhaust pipe with geometrically the same, but noncoated catalyst was used.

The driving resistances of the test bench were set according to the Swiss exhaust gas legislation for motorcycles.

| | | | oil | | |
|------|------------|--------|----------------|----------|------------|
| name | cat. | fuel | type | sulphur | Dosage |
| V1 | yes | stand. | original | 2790 ppm | original |
| V2 | yes | stand. | Panaolin TS | 6250 ppm | original |
| V3 | yes | stand. | Panaolin TS | 6250 ppm | mini: -33% |
| V4 | yes | stand. | Panaolin TS | 6250 ppm | maxi: x2 |
| V5 | fictitious | stand. | Panaolin TS | 6250 ppm | original |
| V6 | yes | stand. | Panaolin Synth | 450 ppm | original |

| | | | oil | | |
|------|------|--------|---------------------|----------|----------|
| name | cat. | fuel | type | sulphur | Dosage |
| V7 | yes | stand. | Panaolin Synth Aqua | 0 ppm | original |
| V8 | yes | stand. | Nycolube | 350 ppm | original |
| V9 | yes | stand. | DEA | 0 ppm | original |
| V10 | yes | Aspen | DEA | 0 ppm | original |
| V11 | yes | Aspen | Panaolin Synth Aqua | 0 ppm | original |
| V12 | aes | stand. | original | 2790 ppm | original |

<u>Table 2</u>: Measurements of scooter Peugeot TSDI with nanoparticle analysis

Used lube oils and fuels

The data of used lube oils are represented in <u>table 3</u>.

| | | Panolin Synth. | Nycolube | DEA |
|--------------------------|-------------|----------------|----------|-------|
| | | Aqua | | |
| Property | Unit | | | |
| Viscosity kin 40°C | mm²/s | 95.0 | | 95.6 |
| Viscosity kin 100°C | mm²/s | 6.3 | 7.9 | 13.5 |
| Density 15°C | kg/m³ | 946 | | 882 |
| Pourpoint | °C | -28 | | -27 |
| Flamepoint | °C | > 150 | | > 210 |
| Total Base Number TBN | mg KOH/g | 2.5 | | |
| Sulfur | ppm | 0 | 350 | 0 |
| Fe | ppm | 2 | 1 | 0 |
| Мо | ppm | 0 | 0 | 0 |
| Mg | ppm | 1 | 2 | 1 |
| Zn | ppm | 0 | 0 | 0 |
| Ca | ppm | 11 | 322 | 0 |
| Р | ppm | 16 | 6 | 0 |

| | | Original | Panolin | Panolin |
|--------------------------|----------|----------|---------|------------|
| | | | TS | 2-S Synth. |
| Property | Unit | | | |
| Viscosity kin 40°C | mm²/s | | 90 | 103 |
| Viscosity kin 100°C | mm²/s | | 11.2 | 8.2 |
| Density 15°C | kg/m³ | | 882 | 925 |
| Pourpoint | °C | | -27 | -40 |
| Flamepoint | °C | | > 150 | > 150 |
| Total Base Number TBN | mg KOH/g | | 3 | 3 |
| Sulfur | ppm | 2790 | 6250 | 450 |
| Fe | ppm | 0 | 0 | 5 |
| Мо | ppm | 0 | 1 | 0 |
| Mg | ppm | 26 | 2 | 3 |
| Zn | ppm | 20 | 105 | 18 |
| Ca | ppm | 287 | 617 | 458 |
| Р | ppm | 30 | 90 | 36 |

<u>Table 3</u>: Data of the used lube oils

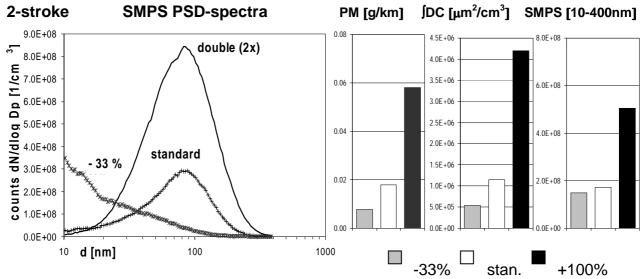
The oils: "original, Panolin TS & Nycolube" are semi-synthetic. DEA is a research, non-market oil without additives, a mixture of paraffinic hydrocarbons between C12 and C26.

Two fuels were used during the measurements: standard market gasoline and an Aspen gasoline, which is almost aromats-free (aromats < 0.1 Vol %, benzol < 0.01 Vol %). The sulfur content of both gasolines was analysed and no sulfur was found.

RESULTS

Oil dosing

The oil dosing, as already stated in previous works, has a strong influence on particle mass and nanoparticles emissions because the aerosol consists almost totally (approx. 98%) of oil droplets. Fig. 3 shows the SMPS particle size distribution spectra (PSD) and the integral values of PM, DC & SMPS [10-400 nm].



<u>Fig. 3</u>: Particle mass and nanoparticles at 30 km/h warm with different lube oil dosing Oil: Panolin TS; (V3; V2; V4)

The sampling for SMPS was always with the NanoMet heated minidiluter (150 $^{\circ}$ C) at tail pipe. The represented spectra are averages of three samples.

All PSD in this work, except the one with -33% oil, are normal distributions with the maximum count concentration values $2-10 \times 10^8$ [1/cm³] (which is above the diesel engine out concentrations). The maxima are in the size spectrum of 60-100 nm.

In the measurement with the minimum oil dosing only the nuclei mode is visible.

With increasing lube oil dosing the particle counts in the accumulation mode increase; with decreasing the lube oil dosing the accumulation mode (40 - 300 nm) disappears and the spontaneous condensates in the nuclei (< 40 nm) increase strongly (no condensation seeds cause spontaneous condensates).

The particle mass PM and the summary surface of particles DC correlate very well with the higher NP-counts concentrations (in accumulation mode, or as integral values).

DC is one of the NanoMet-signals: DC (diffusion charging sensor) measures the total particle surface independent of the chemical properties. It indicates the solids and the condensates.

Another one is PAS: PAS (photoelectric aerosol sensor) is sensitive to the surface of particulates and to the chemical properties of the surface. It indicates the solid particles, which in this context are either not present, or not visible, because enveloped by the SOF.

The question about influences of oil dosing on the ageing of the catalyst and on its light off behaviour appeared, but it couldn't be dealt with it more in the present work. This question stays to be answered in the further investigations.

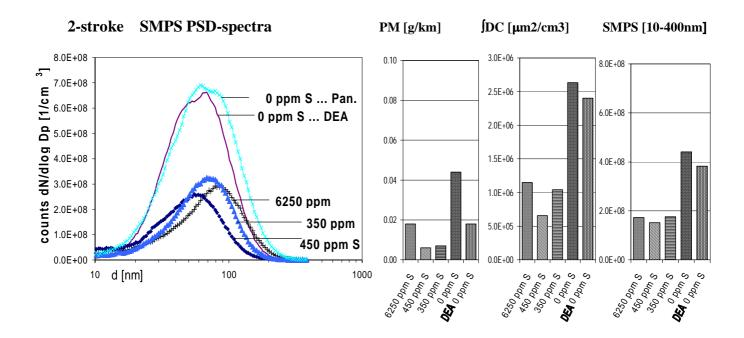
Oil quality

The results of PM and NP's at 30 km/h warm with different oils, the same oil dosing and the same fuel, are represented in Fig. 4.

Decreasing the sulphur content in the lube oil from 6250 ppm to 350-450 ppm first the PM, DC & SMPS decrease, but further reduction of sulphur until 0 ppm increases again those values; with 0 ppm S there are the highest particle emissions PM, DC & SMPS.

How can the sulphur content affect the amount of spontaneous condensates in the opposite manner to the expected?

Sulphuric acid droplets can be coated by organic compounds, which usually hinders the hygroscopic H₂O-admission, [12]. By absence of the sulphatic condensation kernels there is more spontaneous condensation of SOF. Additionally to that different hydrocarbons have different speed of spontaneous condensation in nuclei mode, due to the water solubility and surface tension, [13].



<u>Fig. 4</u>: Particle mass and nanoparticles at 30 km/h warm with different lube oils (V2; V6; V8; V7; V9)

This is a possible hypothese, because it shall be noticed, that the temperatures after catalyst light off (250 °C - 270 °C) are not sufficient for an intensive production of sulphates.

It is most probably, that with the oils with 0 ppm S there is a higher speed of growth of the droplets, but on the other hand it is clear, that also the HC-composition of the oil, the additive packages used and the fuel quality play an important role in this respect. Those influences must be suggested regarding some comparisons of chosen oils, here for example Panolin Synth. Aqua and DEA, both with 0 ppm S.

The oil compositions and their additive packages were not known in these investigations, so these questions stay unanswered for later.

It was also remarked, that the area of purely oil aerosols is quite different from the diesel-typical aerosols and a further research and eventually further development of sampling methods is necessary.

The relationship of results between Nycolube (semi-synthetic) and Panolin Synth. Aqua contradicts (at least at TSDI) the general opinion about synthetic oils being better for lowering the particle emission.

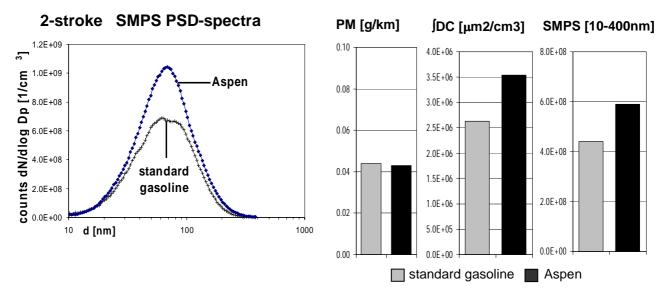
Fuel

Comparing the integral results of respective measuring series with standard fuel and with Aspen it can be remarked, that there is very little influence of the fuel quality on the limited emissions CO, HC and NOx and on the particle emission at cold start and warm up.

At the warm operation, in contrary, Aspen provokes lower CO-, HC- and NOxemissions, but also higher particle counts emissions with both investigated oils: Panolin Synth Aqua and DEA.

An example of particle mass and nanoparticles with one oil quality is represented in <u>Fig. 5</u>. Higher particle counts and the same particle mass for Aspen suggest, that there are less particles of higher sizes.

It was remarked, that Aspen produces in each test shorter light off times of the catalyst.



<u>Fig. 5</u>: Particle mass and nanoparticles at 30 km/h warm with different fuels Oil: Panolin Synth Aqua (V7;V11)

In some previous research with Aspen different influences were stated:

- on a chain saw (2S SI engine), with $t_{Exhaust} \sim 550$ 650° C, w/o catalyst Aspen clearly reduced the nanoparticle count concentrations, [14],
- on a small 4S SI engine, with $t_{Exhaust} \sim 500$ 800° C Aspen didn't show clear influences on the nanoparticles (i.e. at some operating points increase and at some other points reduction), [15].

How does the fuel quality influence the processes of condensation of oil vapors and coagulation of oil droplets in the exhaust gas of the engine? Following explanations can be given:

In the investigated mixture-lubricated 2S engine the lube oil is injected in the intake air of the engine and the majority of it takes part on the combustion. Certainly a part of oil & fuel passes the engine with the scavenging losses and another little part is not completely burned mainly because of the extinction of the flame at the combustion chamber walls.

During the combustion the HC-molecules are cracked and dehydrated, so when the combustion stops the unburned components create a HC-spectrum, which can be quite different from the original one.

If the combustion with different fuels has different time- & space - histories, (which is most probably the case regarding the NOx at cold operation – with no influence of catalyst) than it can produce more or less different HC-spectra from the same initial lube oil composition. A certain co-influence of the hydrocarbons and additive packages from the fuels must be also assumed at this stage.

In the exhaust pipe the combustion gases and the scavenging gases meet and continue their flow to the catalyst.

Different hydrocarbons have different light off temperatures in the same catalyst, so it is not astonishing, that the differences appear with both investigated fuels. Due to the quicker light off with Aspen the lower CO- and HC-values are explained.

The postoxidation of heavy hydrocarbons in the oxidation catalyst is only partial one and the composition of HC is again modified on this occasion.

As a result it appears, that the fuel quality, which acts in the combustion chamber and in the catalyst influences the compositions of the unburned hydrocarbons also from the lube oil.

This has consequences for the speed of condensation and coagulation and it explains the measured differences of nanoparticles concentrations.

It cannot be definitely clarified in the present investigation what are the principal, most important influences for the higher count concentrations of oil condensates. For this purpose a further basic research, like measurements before catalyst, differential analytics of HC and special investigations of catalyst light off, would be necessary.

Catalyst

Fig. 6 shows the comparison of particle results with active and inactive catalyst.

To keep exactly the same geometry of the exhaust gas system, which usually influences very much the 2S engine operation, an identical catalyst, but without catalytic wash-coat was used.

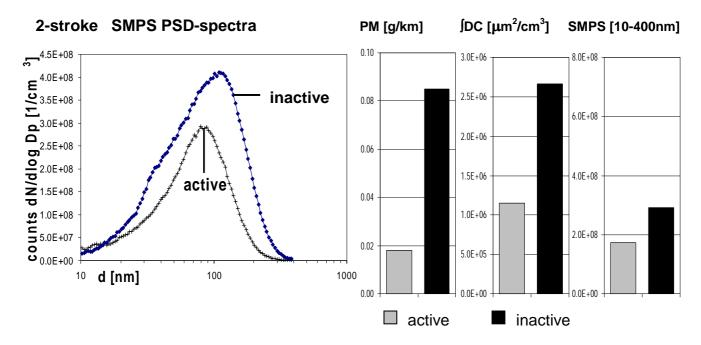


Fig. 6: Particle mass and nanoparticles at 30 km/h warm with active and inactive catalyst Oil: Panolin TS; (V2; V5)

It appears clearly, that there are: less condensates (DC), lower particle counts (SMPS) and lower particle mass (PM) with the active catalyst, which converts a part of the HC precursor substances.

Also at cold operation (cold start and warm up) there is a clear reduction of DC and PM with active catalyst.

The active catalyst is at cold start still in- active from the point of view of limited emissions, but it has most probably influence on the coagulation process, provoking less condensates with bigger size and less summary surface and it can also promote a partial low-temperature oxidation of SOF. The release of solids form the coated catalyst is more intense.

CONCLUSIONS

Following conclusions can be pointed out:

- 2-stroke engine has generally higher nanoparticulates (NP) emission than 4-stroke
- the particulates of 2-stroke consist mostly of soluble fraction (higher DC-values)
- at cold start and acceleration until v=const there is a spike of nanoparticle count concentration. On the beginning the solid particles PAS are visible, after they generally disappear being enveloped by the condensates DC (oil droplets, SOF)
- the DC-signal represents very well the total nanoparticle emissions and can be used for the interpretation of the results instead of the CPC-signal
- the DC-signals (and CPC) have generally a fluctuating character even at constant speed, which reflects as a principal reason the periodic store-release phenomena of the oil-aerosol in the engine and in the exhaust system
- the fluctuations of DC are independent of the catalyst light off
- increased lube oil dosing causes a higher particle mass PM and higher particle counts (SMPS, CPC, DC)
- the use of non coated catalyst, or absence of catalyst leads to strongly increased particle emissions values, both mass and counts
- reduction of S-content in the lube oil (to approx. 400 ppm) reduces at first the particle emissions, but the further reduction (until S=0 ppm) increases the particle emissions strongly. It can be stated that the S-content is not the only parameter influencing the droplet formation and condensation processes and there are co-influences of the HC-composition and additive packages of the oil (subjects for further research).
- the aromats-free Aspen fuel causes higher particle emissions (mass, counts and condensates), quicker light off of the catalyst and no solid particles at cold start. Since this fuel was used only with the S-free oils it cannot be stated to what extend the influences on the particle emissions are due to the oil, to the fuel, or to both of them. Here also further investigations are necessary.

Most of the represented results are form single measurements, which is not enough to be generalized. Certain influences are also difficult to see, because of fluctuations of the very sensitive signals and the measuring dispersion. This problem can be resolved by measuring more vehicles and establishing the statistical results.

On the other hand several fields for new research appeared:

- physical behaviour of the aerosols consisting of oil droplets, which are not the same as diesel aerosols consisting of soot, SOF and other substances,
- new consideration of sampling methods (thermodiluter, thermodesorber) and measuring equipment,

- research of the impact of the composition and additizing of the lube oils on the particle emissions,
- research of fuel quality versus particle emissions,
- research of catalyst light off and ageing.

ACKNOWLEDGEMENT

The authors would like to express their gratitude for the support and realisation of the project to:

- BUWAL (Swiss EPA, FOEFL):Mrs. M. Delisle
 - For the information about TSDI-technology and help with the test material thanks to:
- Peugeot Motorcycles France: Mr. M. Bonnin, Mr. G. Althoffer

For informations and contribution of lube oils thanks to:

- PANOLIN AG, CH, Mr. P. Lämmle, Mr. R. Fanelli
 - For support of the nanoparticle analytics to:
- Matter Engineering AG, CH: Dr. M. Kasper, Mr. Th. Mosimann

REFERENCES

- [1] Small Engine Technology Conference SETC, Madison WI, Sept. 1999.
- [2] Small Engine Technology Conference, SETC. Pisa, Italy Nov. 2001, Vol. I & Vol. II.
- [3] Small Engine Technology Conference, SETC Madison WI, Sept. 2003, Vol. 1 & Vol. 2.
- [4] *Czerwinski J.:* Vorstudie zwecks besserer Erfassung der Fahrdynamik und Aktualisierung der Emissionsfaktoren von Zweirädern. Bericht z.Hd. BUWAL, Bern, Abgasprüfstelle der Ingenieurschule Biel, Oktober 1995, BUWAL Arbeitsunterlage Nr. 2.
- [5] Czerwinski J.; Wili Ph.; Comte P.: Emissionsmessungen an Zweirädern 1998. Bericht zHd. BUWAL Bern, Abgasprüfstelle der Fachhochschule Biel, November 1998, BUWAL Arbeitsunterlage Nr. 10.
- [6] *Czerwinski J.; Wili Ph.; Napoli S.; Comte P.*: Ermittlung der Fahrzykle für schwach motorisierte 2-Räder. Bericht z.Hd. BUWAL Bern, Abgasprüfstelle der Fachhochschule Biel, AFHB, B060, September 1999.
- [7] Czerwinski J.; Comte P; Napoli S.; *Wili Ph.:* Summer cold start and Nanoparticulates of Small Scooters. SAE Techn. Paper 2002-01-1096.
- [8] Czerwinski J.; Comte P; Wili Ph.: Driveability of the WMTC and comparison with Swiss real-world cycles. Swiss contribution to GRPE, Lab. For Exhaust Gas Control, Univ. of Appl. Sciences, Biel-Bienne, Switzerland, B091, May 2001.
- [9] *Czerwinski J.; Comte P.; Wili Ph.:* Summer Cold Start, Limited emissions and Nanoparticles of 4-stroke-Motorcycles. Final report 2001 for BUWAL, Lab. For Exhaust Gas Control, Univ. of Appl. Sciences, Biel-Bienne, Switzerland, B098, Nov. 2001. SAE Techn. Paper 2003-32-0025.
- [10] *Czerwinski J.; Comte P; Wili Ph.:* Summer Cold Start & emissions of different 2-wheelers. Final report 2002 for BUWAL, Lab. For Exhaust Gas Control, Univ. of Appl. Sciences, Biel-Bienne, Switzerland, B116, Nov. 2002.
- [11] Czerwinski J.; Comte P.: Limited Emissions and Nanoparticles of a Scooter with 2-stroke Direct Injection (TSDI). SAE Techn. Paper 2003-01-2314.
- [12] *Mathis U., EMPA:* Effect of organic vapour in diesel exhaust on nanoparticle formation. 7-ETH Conference "Combustion Generated Nanoparticles", Aug. 2003.

- [13] *Mathis, U.; Mohr, M.; Zenobi, R.:* Effect of organic compounds on nanoparticle formation in diluted diesel exhaust. EMPA/ETHZ, Switzerland. Atmospheric Chemistry and Physics, 4, 609-620, 2004. www.atmos-chem-phys.org/acp/4/609.
- [14] Czerwinski J.; Wyser-Heusi, M.,; *Mayer*, A.: Emissions of small 2S-SI-Engine for Handheld Machinery Nanoparticulates and Particle Matter. SAE Paper 2001-01-1830/4249, SETC, Small Engines Technology Conference, Pisa Italy, Nov. 2001.
- [15] *Mayer, A; Czerwinski J.; Wyser, M. et.al.:* Best Available Technology for Emission Reduction of Small 4S-SI-Engines. SAE Paper 1999-01-3338/JSAE 99 38 093, SETC, Small Engines Technology Conference, Madison, Sept. 1999.

ABBREVIATIONS

AFHB Abgasprüfstelle der Fachhochschule, Biel CH (Lab. For Exhaust Gas Control, Univ. of Appl. Sciences, Biel-Bienne, Switzerland)

BUWAL Bundesamt für Umwelt, Wald und Landschaft (Swiss EPA, FOEFL)

CPC condensation particle counter CVS constant volume sampling DC diffusion charging sensor

DEA Deutsche Erdöl AG – experimental oil w/o any additive packages

DMA differential mobility analyzer EPA Environmental Protection Agency

ETHZ Eidgenössische Technische Hochschule Zürich

FOEFL Federal Office for Environment, Forests and Landscape (Swiss EPA, BUWAL)

NanoMet minidiluter + PAS + DC

NP nanoparticulates

Pan Panolin (Swiss lube oil manufacturer)

PAS photoelectric aerosol sensor

PM particulate matter, particulate mass

PN particles number

PSD particles size distribution

SMPS scanning mobility particles sizer

SOF soluble organic fractions
TSDI Two Stroke Direct Injection